# **Extending Advice Activation in AspectS**

Robert Hirschfeld Hasso-Plattner-Institut Universität Potsdam Prof.-Dr.-Helmert-Straße 2-3 D-14482 Potsdam, Germany

#### hirschfeld@hpi.uni-potsdam.de

#### ABSTRACT

AspectS provides a mechanism called activation blocks as a means to control the invocation of advice code at instrumented join-point shadows. We describe all steps necessary to utilize this device to adapt the AspectS framework to new situations and to carry out experiments with new composition properties. As an example, we exercise this recipe to make advice code processaware, emphasizing the flexibility AspectS gained from taking a framework approach to AOP.

#### Keywords

AspectS, Dynamic Weaving, Runtime Composition, Reflection, Meta-programming, Context, Adaptability, Squeak.

#### **1. INTRODUCTION**

AspectS is intended to provide an AOP platform for dynamic environments that is both easy to use and simple to extend. It is easy to use due to a small framework kernel and no extensions made to the Smalltalk language. Extensions to AspectS are most of the time simple to carry out since many of the variation points needed to do so are either already there or straightforward to introduce.

Besides enabling developers to tailor their aspect compositions as needed, this approach gives also some degree of freedom in experimenting with new composition constructs. Advice qualifiers and their associated activation blocks are one mechanism allowing for that.

In the following we describe the steps necessary to add new compositional properties based on activation blocks. More specifically, we extend AspectS to support process-specific advice.

Since we found us to use this kind of extension frequently, we decided to document one such implementation that other developers wanting to modify AspectS in a similar manner could use as an initial reference to get started.

### 2. ASPECTS

AspectS is described in more detail in [3]. AspectS extends the Smalltalk metaobject protocol to accommodate the aspect modularity mechanism, taking great advantage of the reflective facilities of the Smalltalk system. Here, we provide a trivial example to summarize its basic pattern of use. More complex examples including several variations of cflow constructs are implemented in exactly the same way and available via the AspectS distribution. Squeak\Smalltalk provides an in-image Pascal Costanza Vrije Universiteit Brussel Programming Technology Lab Pleinlaan 2 B-1050 Brussel, Belgien pascal.costanza@vub.ac.be

console called Transcript for echoing messages sent via show: to the user. In the following we instrument this notification mechanism is such a way that every message to be displayed will be prefixed by the current time. First we create a new aspect class named TimestampedTranscriptAspect. In the AspectS framework, each aspect class needs to have AsAspect as its direct or indirect superclass.

AsAspect subclass: #TimestampedTranscriptAspect instanceVariableNames: " classVariableNames: " poolDictionaries: " category: 'AspectS-Examples TimestampedTranscript'

In this class, we implement the following advice method that, after installation, intercepts all show: messages sent to TranscriptStream (the actual implementation of Transcript), prints out the current time, and then passes on the control to show.'s original implementation. This behavior is mainly expressed in the before block that states what to execute at the locations (that is, message sends and receptions) designate by our pointcut enumeration.

TimestampedTranscriptAspect>>adviceTranscriptStreamShow
 ^ AsBeforeAfterAdvice
 qualifier: (AsAdviceQualifier
 attributes: { #receiverClassSpecific. #cfFirstClass. })
 pointcut: [{
 AsJoinPointDescriptor
 targetClass: TranscriptStream
 targetSelector: #show:. }]
 beforeBlock: [:receiver :arguments :aspect :client |
 Transcript show: '[', Time now printString, '] ']

To restrict our composition further, we provide advice qualifier attributes. Since we do not want to change the behavior of a specific but all transcripts, we say so by providing the #receiverClassSpecific attribute.

Please note that in the before block we ourselves invoke the show: method that is going to be affected by our advice. To avoid infinite recursion once our aspect is installed, we provide an additional advice qualifier attribute, #cfFirstClass, which makes sure that our advice code is activated only if this is the first invocation of that kind in the current flow of control.

The following code illustrates the effect of the installation of our aspect into the Squeak image.

doIt: [ | aspect | aspect ← TimestampedTranscriptAspect new. 3 timesRepeat: [Transcript cr; show: Smalltalk bytesLeft]. aspect install. 3 timesRepeat: [Transcript cr; show: Smalltalk bytesLeft]. aspect uninstall. 3 timesRepeat: [Transcript cr; show: Smalltalk bytesLeft].

In our script we first echo the number of bytes currently available in our image after a garbage collect to the Transcript. There. each line contains only the number of bytes left, but nothing else. After we install our TimestampedTranscriptAspect and print the same information, each line is prefixed with the current time.

Once our aspect is uninstalled or withdrawn from the image, the information to be displayed appears without the aforementioned prefix, exhibiting behavior as of previous to the aspect installation.

1051276248 1051276356 1051276292 [9:41:44 pm] 1051274868 [9:41:44 pm] 1051274676 [9:41:44 pm] 1051274600 1051275576 1051275512 1051275448

# **3. ACTIVATION BLOCKS**

In the previous section we explain how advice qualifiers and their attributes can be applied to affect the activation of advice code. Here we describe how advice qualifier attributes are taken into consideration for advice activation by the AspectS framework.

AspectS uses Method Wrappers [1] to instrument both message sends and receptions. Such wrappers let us execute additional code before, after, around, or instead of an existing method. Instead of modifying Smalltalk's standard lookup process, Method Wrappers change the objects this lookup process returns. Normally, each such lookup gives back a compiled method associated with the selector of the message received, or fails otherwise. Method Wrappers allow us to decorate compiled methods to realize the behavior outlined above.

To be used in AspectS, we extended Method Wrappers to be generic with respect to both the code to be executed and the conditions under which such code to be executed. We provided this degree of extensibility since it is impossible to anticipate in advance all forms of potential use. The core of our activation mechanism is implemented in the following isActive method of AsMethodWrapper. All additional code provided by a wrapper is to be activated only if all activation blocks associated with it evaluate to true. This is to say that activation blocks are treated as predicate methods, returning either true or false as the outcome of their execution. The results provided by each individual activation block are combined using a conjunction to determine if the respective method wrapper will contribute to the desired composition or not.

AsMethodWrapper>>isActive | baseSender | baseSender ← thisContext baseSender. ^ self activators "<Set of: BlockContext>" notEmpty and: [self activators **allSatisfy:** [:aBlock | aBlock value: self aspect value: baseSender]]

Here is the simplest activation block possible. It returns always true and is used to express that the advice code introduced via the associated wrapper will be executed by all receivers of the message that are an instance of a specified class.

Note that the code rendered in gray color addresses Squeak-specific issues and is only provided for sake of completeness.

AsMethodWrapper class>>receiverClassSpecificActivator ^ [:aspect :baseSender | aspect ← baseSender ← nil. true] copy fixTemps

The following activation block allows for class-first cflow advice. Its activation test examines Smalltalk's activation stack for one ore more senders with the same class as that of the receiver. If there are no more senders with the same class as the receiver's, the activation block evaluates to true, otherwise to false. This example illustrates the power one gains by having access to firstclass representations of reified elements of the execution environment.

AsMethodWrapper class>>cfFirstClassActivator
^ [:aspect :baseSender ]
lastCfPoint allCfPoints result
lastCfPoint ← AsCFlowPoint
object: baseSender receiver class
selector: baseSender selector.
allCfPoints ← thisContext allBaseClientsWithSelector
collect: [:each ]
AsCFlowPoint
object: each key class
selector: each value].
result ← (allCfPoints occurrencesOf: lastCfPoint) = 1.
aspect ← baseSender ← lastCfPoint ← allCfPoints ← nil.
result] copy fixTemps

To decouple developers from the actual implementation of activation blocks when they work on their aspect and advice code,

Transcript

we provide them with attributes such as **#receiverClassSpecific** and **#cfFirstClass** from our example that they can use to configure an advice qualifier.

Advice qualifier attributes can be associated with a corresponding activation block in initialize methods like the following two.

AsMethodWrapper class>>initRegularProtoActivators self protoActivators add: (**#receiverClassSpecific** -> self **receiverClassSpecificActivator**); add: (**#receiverInstanceSpecific** -> self receiverInstanceSpecificActivator); add: (**#senderClassSpecific** -> self senderClassSpecificActivator); add: (**#senderClassSpecific** -> self senderInstanceSpecific -> self senderInstanceSpecificActivator).

The two initialize methods (initRegularProtoActivators and initCFlowProtoActivators) are called from within AsMethodWrapper class>>initialize.

```
AsMethodWrapper class>>initCFlowProtoActivators
self protoActivators
add: (#cfFirstClass
-> self cfFirstClassActivator);
add: (#cfAllButFirstClassActivator);
add: (#cfAllButFirstClassActivator);
add: (#cfFirstInstance
-> self cfFirstInstanceActivator);
add: (#cfAllButFirstInstanceActivator);
add: (#cfAllButFirstInstanceActivator);
add: (#cfFirstSuper
-> self cfFirstInstanceActivator);
add: (#cfAllButFirstInstanceActivator);
add: (#cfAllButFirstInstanceActivator);
add: (#cfAllButFirstInstanceActivator);
add: (#cfAllButFirstInstanceActivator);
add: (#cfAllButFirstInstanceActivator).
```

## 4. PROCESS-SPECIFIC ADVICE

In older versions of AspectS, there was no support for process-specific advice code [3]. Here we present all steps that were necessary to achieve process-specific advice composition in AspectS.

#### 4.1 An Example

We start by implementing the example from [2] (Chapter Processes, p. 255), demonstrating multi-process behavior in Smalltalk. Please note that what is commonly called a thread in many other popular object-oriented programming languages such as Java is called a process in Squeak/Smalltalk [4].

The original example exhibits Smalltalk's priority and scheduling mechanism by starting multiple processes from a workspace and examining their traces left on the Transcript. Since we want to instrument parts of the code later on to demonstrate process-specific aspects more easily, we put that example code into a class. So, first we add a class ProcessExample with an instance variable named wordArray and all necessary accessing and convenience methods.

Object subclass: #ProcessExample instanceVariableNames: 'wordArray' classVariableNames: " poolDictionaries: " category: 'AspectS-Tests ProcessSpecific'

- ProcessExample>>wordArray ^ wordArray
- ProcessExample>>wordArray: anArray wordArray ← anArray.
- ProcessExample>> wordArrayAt: anInteger put: aString self wordArray at: anInteger put: aString.
- ProcessExample>>showWordArray Transcript cr; show: self wordArray.

Now we adapt and implement the above mentioned example from [2].

ProcessExample>>wordProcessExample
wordProcess   self wordArray: (Array new: 5 withAll: '').
wordProcess ← [
[self wordArrayAt: 1 put: 'now'. self showWordArray]
forkAt: Processor lowIOPriority "=> 60".
[self wordArrayAt: 2 put: 'is'. self showWordArray]
forkAt: Processor userInterruptPriority "=> 50".
self wordArrayAt: 3 put: 'the'. self showWordArray]
newProcess
"activePriority => userSchedulingPriority => 40"
wordProcess priority: Processor highIOPriority "=> 70".
self wordArrayAt: 4 put: 'time'. self showWordArray.
wordProcess resume.
self wordArrayAt: 5 put: 'for'. self showWordArray.

Evaluating [ProcessExample new wordProcessExample] lets us observe the following messages on the Transcript.

Transcript #('' '' 'time' '') #('' '' 'the' 'time' '') #('now' '' 'the' 'time' '') #('now' 'is' 'the' 'time' '') #('now' 'is' 'the' 'time' 'for')
--

The result shows that the different processes populate different elements of the given word array in the order matching their relative scheduling priority.

#### 4.2 Regular Instrumentation

We add an aspect ProcessExampleIndifferentAspect that is supposed to embed all words put in the wordArray within leading and trailing asterisks. Note that this aspect is not yet made process-specific. AsAspect subclass: #ProcessExampleIndifferentAspect instanceVariableNames: " classVariableNames: " poolDictionaries: " category: 'AspectS-Tests ProcessSpecific'

We extend our wordProcessExample into wordProcessExample2 where we make use of our previously developed ProcessExampleIndifferentAspect aspect.

ProcessExample>>wordProcessExample2 | wordProcess processIndifferentAspect | processIndifferentAspect ProcessExampleIndifferentAspect new. processIndifferentAspect install. self wordArray: (Array new: 5 withAll: '---'). wordProcess ← [ [self wordArrayAt: 1 put: 'now'. self showWordArray] forkAt: Processor lowIOPriority "=> 60". [self wordArrayAt: 2 put: 'is'. self showWordArray] forkAt: Processor userInterruptPriority "=> 50 self wordArrayAt: 3 put: 'the'. self showWordArray] newProcess "activePriority => userSchedulingPriority => 40". wordProcess priority: Processor highIOPriority "=> 70". self wordArrayAt: 4 put: 'time'. self showWordArray. wordProcess resume. self wordArrayAt: 5 put: 'for'. self showWordArray. processIndifferentAspect uninstall.

Evaluating [ProcessExample new wordProcessExample2] lets us observe the following messages on the Transcript.

			Transcript
#(''	''	''	'*** time ***' '')
#(''	''	'*** the ***'	'*** time ***' '')
#('*** now ***'	''	'*** the ***'	'*** time ***' '')
#('*** now ***'	'*** is ***'	'*** the ***'	'*** time ***' '')
#('*** now ***'	'*** is ***'	'*** the ***'	'*** time ***' '*** for ***')

## 4.3 Projected Process-specific Advice

We now sketch an aspect implementation that shows how we would like the use of a process-specific aspect and its advice appear to a developer. For that, we just make a copy of our previous aspect class and name it ProcessExampleSpecificAspect. AsAspect subclass: #ProcessExampleSpecificAspect instanceVariableNames: " classVariableNames: " poolDictionaries: " category: 'AspectS-Tests ProcessSpecific'

We keep the advice method, but change the embedding characters from '\*\*\*' to '###' to better see the difference in effect to the previously implemented process-indifferent aspect and its advice. We also make use of #processSpecific as an additional advice qualifier attribute to mark this advice as behavior in a processspecific way. Ideally, this is all that should be necessary to make an advice process-specific.

ProcessExampleSpecificAspect>>adviceWordArrayAtPut
^ AsAroundAdvice
qualifier: (AsAdviceQualifier
attributes: { #receiverClassSpecific. #processSpecific. })
pointcut: [{ AsJoinPointDescriptor
targetClass: ProcessExample
targetSelector: #wordArrayAt:put:. }]
aroundBlock: [:receiver :args :aspect :client :clientMethod ]
clientMethod
valueWithReceiver: receiver
arguments: {

We also extend our wordProcessExample2 into wordProcessExample3 to now make use of our ProcessExampleSpecificAspect aspect.

ProcessExample>>wordProcessExample3 | wordProcess processSpecificAspect | processSpecificAspect + ProcessExampleSpecificAspect new. processSpecificAspect install. self wordArray: (Array new: 5 withAll: '---'). wordProcess ← [ [self wordArrayAt: 1 put: 'now'. self showWordArray] forkAt: Processor lowIOPriority "=> 60". [self wordArrayAt: 2 put: 'is'. self showWordArray] forkAt: Processor userInterruptPriority "=> 50 self wordArrayAt: 3 put: 'the'. self showWordArray] newProcess 'activePriority => userSchedulingPriority => 40". wordProcess priority: Processor highIOPriority "=> 70". self wordArrayAt: 4 put: 'time'. self showWordArray. wordProcess resume. self wordArravAt: 5 put: 'for'. self showWordArrav. processSpecificAspect uninstall.

Note that the evaluation of [ProcessExample new wordProcessExample3] will fail since there is no process-specific behavior implemented yet – neither the #processSpecific advice qualifier attribute nor its associated behavior!

#### 4.4 Making AspectS Process-aware

At this time we implement everything necessary to actually make aspects process-specific. While doing so, we want to allow process-specific aspects and advice to be associable with one or more processes at the same time.

We extend AsAspect with one more instance variable called processes. This new instance variable is used to recall all processes a particular aspect is associated with.<sup>1</sup>

Object subclass: #AsAspect instanceVariableNames: 'receivers senders senderClasses projects **processes** clientAnnotations advice installed' classVariableNames: " poolDictionaries: " category: 'AspectS-Aspects'

We also provide all additional accessing, convenience, and initialization methods to set the list of processes as made necessary by both the AspectS framework as well as the client behavior.

AsAspect>>processes ^ processes

AsAspect>>processes: anIdentitySet processes ← anIdentitySet.

AsAspect>>initialize self

receivers: IdentitySet new; senders: IdentitySet new; senderClasses: IdentitySet new; projects: IdentitySet new; processes: IdentitySet new; clientAnnotations: IdentityDictionary new; advice: nil; installed: false.

AsAspect>>addProcess: aProcess ^ self processes add: aProcess

AsAspect>>removeProcess: aProcess ^ self processes remove: aProcess ifAbsent: []

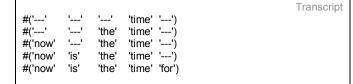
AsAspect>>hasProcess: aProcess ^ self processes includes: aProcess

We add a process-specific activator method to AsMethodWrapper class.

We make sure that the new activator is made known to the system by updating the appropriate initialization method, and subsequently initializing the list of activators with the new one.

AsMethodWrapper class>>initAdditionalProtoActivators self protoActivators add: (#projectSpecific -> self projectSpecificActivator); add: (#processSpecific -> self processSpecificActivator).

We can execute [AsMethodWrapper initialize] to make our changes effective. Now, we evaluate, once again, the code snipped that failed previously ([ProcessExample new wordProcessExample3]) and observe its printed trace on the Transcript.



Note that nothing has changed compared to the set-up with no aspects involved. This is because our new aspect is process-specific, but no process has been made known to our aspect, yet.

Figure 1 of the appendix illustrates all additions to AspectS necessary to provide process-specific advice activation.

## 4.5 Applying Process-specific Advice

At this point, we continue to extend our wordProcessExample3 into wordProcessExample4 by making our aspect instance aware of the process responsible for printing out the first element of the word array ('now').

```
ProcessExample>>wordProcessExample4
   | wordProcess processSpecificAspect |
   processSpecificAspect ← ProcessExampleSpecificAspect new.
   processSpecificAspect install.
   self wordArray: (Array new: 5 withAll: '---').
   wordProcess ← [
      [processSpecificAspect
         addProcess: Processor activeProcess.
      self wordArrayAt: 1 put: 'now'. self showWordArray]
         forkAt: Processor lowIOPriority "=> 60"
      [self wordArrayAt: 2 put: 'is'. self showWordArray]
         forkAt: Processor userInterruptPriority "=> 50".
      self wordArrayAt: 3 put: 'the'. self showWordArray]
         newProcess
            "activePriority => userSchedulingPriority => 40".
   wordProcess priority: Processor highIOPriority "=> 70".
```

<sup>&</sup>lt;sup>1</sup> While it would be an equally valid approach to implement our extensions in a subclass of AsAspect, we feel that since process-awareness is a very basic property and it needs to placed in the most appropriate base class of the AspectS, AsAspect itself.

self wordArrayAt: 4 put: 'time'. self showWordArray. wordProcess resume. self wordArrayAt: 5 put: 'for'. self showWordArray. processSpecificAspect uninstall.

The evaluation of [ProcessExample new wordProcessExample4] yields to the desired trace of print-outs.

#('' #('' #(' <b>###</b> now <b>###</b> '	'' '' ''	'the'	'time' '') 'time' '') 'time' '')	Transcript
#(' <b>###</b> now <b>###</b> '	'is'		'time' '')	
#(' <b>###</b> now <b>###</b> '	'is'	'the'	'time' 'for')	

## 4.6 Validating the Desired Behavior

Finally we verify that a process-specific aspect can be associated with more than one process by adding the process the processaware aspect was created in to list of process our aspect is to be aware of. We do so in method wordProcessExample5.

ProcessExample>>wordProcessExample5
wordProcess processSpecificAspect
processSpecificAspect
ProcessExampleSpecificAspect new.
processSpecificAspect
addProcess: Processor activeProcess.
processSpecificAspect install.
self wordArray: (Array new: 5 withAll: '').
wordProcess ← [
[processSpecificAspect
addProcess: Processor activeProcess.
self wordArrayAt: 1 put: 'now'. self showWordArray]
forkAt: Processor lowIOPriority "=> 60".
[self wordArrayAt: 2 put: 'is'. self showWordArray]
forkAt: Processor userInterruptPriority "=> 50".
self wordArrayAt: 3 put: 'the'. self showWordArray]
newProcess
"activePriority => userSchedulingPriority => 40".
wordProcess priority: Processor highIOPriority "=> 70".
self wordArrayAt: 4 put: 'time'. self showWordArray.
wordProcess resume.
self wordArrayAt: 5 put: 'for'. self showWordArray.
processSpecificAspect uninstall.

The evaluation of [ProcessExample new wordProcessExample5] leads now to the following trace that meets our expectations.

#('' #('' #('### now ###'	'' '' ''	'' 'the' 'the'	'### time ###'	Transcript '') '')
#('### now ###'	'is'	'the'	'### time ###'	'')
#('### now ###'	'is'	'the'	'### time ###'	'### for ###')

Instrumentation of ProcessExample>>wordArrayAt: and its effects are summarized in Figure 2 of the appendix.

# 5. SUMMARY AND FUTURE WORK

In this paper we explain how dynamic composition properties of AspectS can be extended by implementing new advice qualifier attributes and their associated activation blocks. We demonstrate all steps necessary to do so using process-specific advice as an example. This implementation is now part of the AspectS release [5]. With our approach we show the great flexibility gained from a fully dynamic reflective environment in general and a framework approach to AOP specifically.

Next steps involve the provisioning of convenience methods that let us register new advice qualifiers and their associated activation blocks more dynamically (including the initialization or update of protoActivators in AsMethodWrapper).

AsMethodWrapper class>>addQualifier: aSymbol activationBlock: aBlockContext

self protoActivators add: aSymbol -> aBlockContext.

One of our goals is having a flexible and extensible platform for further exploring our notion of Context-oriented Programming (COP, [6]).

# 6. ACKNOWLEDGMENTS

We want to thank Johan Brichau, Stefan Hanenberg, Michael Haupt, and the reviews and participants of the EIWAS 2005 workshop for their comments and suggestions.

# 7. REFERENCES

- J. Brant, B. Foote, R. Johnson, D. Roberts. Wrappers to the Rescue. In Proceedings of the 1998 European Conference on Object-Oriented Programming (ECOOP), pp. 396-417, Brussels, Belgium, 1998
- [2] A. Goldberg, D. Robson. Smalltalk 80 The Language and its Implementation. Addison-Wesley, 1983 (pp. 254-257).
- [3] R. Hirschfeld. AspectS Aspect-Oriented Programming with Squeak. In M. Aksit, M. Mezini, R. Unland, editors, Objects, Components, Architectures, Services, and Applications for a Networked World, pp. 216-232, LNCS 2591, Springer, 2003.
- [4] D. Ingalls, T. Kaehler, J. Maloney, S. Wallace, A. Kay. Back to the Future: The Story of Squeak, A Practical Smalltalk Written in Itself. In *Proceedings of the Conference on Object-Oriented Programming Systems, Languages and Applications (OOPSLA)*, pp. 318-326, ACM Press, Atlanta, GA, USA, October 5-9, 1997.
- [5] AspectS homepage for download (http://www.prakinf.tuilmenau.de/~hirsch/Projects/Squeak/AspectS/).
- [6] P. Costanza, R. Hirschfeld. Language Constructs for Context-oriented Programming - An Overview of ContextL. Dynamic Languages Symposium, held in conjunction with OOPSLA 2005, San Diego, October 2005.

# Appendix

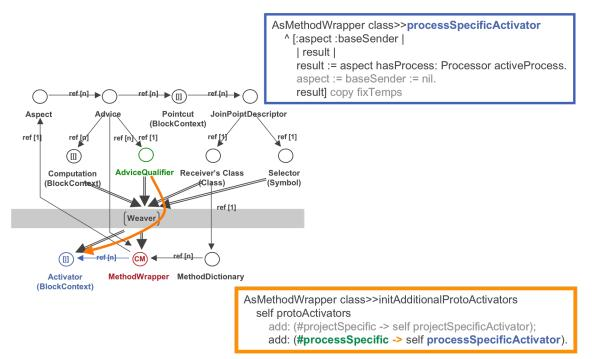


Figure 1: All that is necessary to enable process-specific advice activation

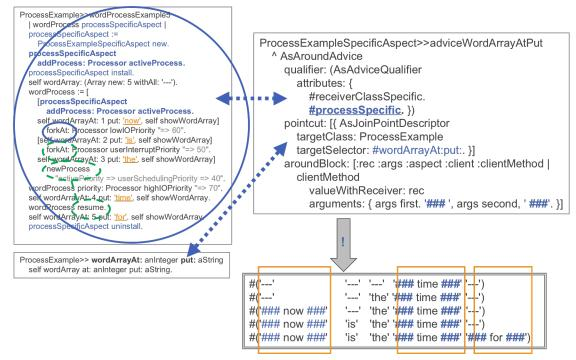


Figure 2: Instrumentation and effect of ProcessExample>>wordArrayAt: